

5. Closing stock

The container coordinator is also responsible for closing the container's stock. To do so select 'Close Stock' in the stock tab.

To select the available products, you will have access to a product catalog and choose the amount for each one of them. All inputs should be filled even if the amount is 0.

←

Close Stock


+

FILLED

EMPTY

ACCESSORIES


DEFECTIVE



6kg ProGas

Full


100



6kg SeaGas

Full


0



13kg ProGas

Full


50



13kg SeaGas

Full


0



50kg ProGas

Full

50



50kg SeaGas

Full

150

CONFIRM

The 'confirm' button will remain greyed out until all the quantities for each state/product (full, empty, accessories, suspected defective and defective) are inputted.

Once confirmed, the remaining actions (report defective and filling orders) will be greyed out. The only available action would be to open the stock.

Revision #4

Created 22 September 2023 09:22:16 by Rachel

Updated 22 September 2023 09:32:28 by Rachel